

Investor Fact Sheet

National Bank of Canada is an integrated group that provides comprehensive financial services to consumers, small and medium-sized enterprises and large corporations in its core market, while offering specialized services elsewhere in the world.

Vision

National Bank is one of the six systemically important banks in Canada and the leading bank in Quebec where it is the partner of choice among SMEs. It has branches in almost every province in Canada as well as numerous representative offices, subsidiaries and partnerships, through which it can serve clients in the United States, Europe and other parts of the world. Its head office is located in Montreal and its securities are listed on the Toronto Stock Exchange.

National Bank's Operations (four major business segments)

Personal and Commercial Banking

The Personal and Commercial segment meets the financial needs of close to 2.6 million individuals and more than 141,000 businesses across Canada. These clients entrust the Bank to manage, invest and safeguard their assets and finance their projects. Personal Banking offers everyday transaction solutions, mortgage loans, home equity lines of credit, consumer loans, payment solutions, savings options and tailored investment solutions as well as a diverse range of insurance products through specialized subsidiaries. Commercial Banking offers financial advice and a full line of services, including credit, deposit and investment solutions, international trade, foreign exchange transactions, payroll, cash management, insurance, electronic transactions and complementary services. Clients turn to the Bank's experienced advisors who take the time to understand their specific needs and help them reach their financial goals. And thanks to the Bank's convenient self-banking channels, 401 branches and 929 banking machines across Canada, clients can do their daily banking whenever and wherever they wish.

Wealth Management

As a leader in Quebec and firmly established across Canada, the Wealth Management segment serves all market segments by emphasizing advisory services and close client relationships. It delivers a full range of wealth management products and solutions through a multi-channel distribution network and a differentiated business model. The Wealth Management segment also offers investment solutions to independent advisors as well as solutions to institutional clients. All its investment solutions, products and specialized services are provided through 842 investment advisors working out of 94 service outlets across Canada.

Financial Markets

The Financial Markets segment offers a full suite of financial solutions, from debt and equity underwriting to bank credit and risk management products. This segment also delivers comprehensive advisory services in the areas of mergers and acquisitions and financing. Access to the Canadian capital markets is provided through its fixed-income, equities and derivatives business lines. The segment's clients consist of large and mid-sized corporations, public sector clients and institutions across Canada.

Financial Markets is an investment banking leader across Canada and the overall top-ranked franchise in Quebec. In fixed-income and equities, it is a market leader, providing origination, underwriting, distribution and liquidity through secondary market activities as well as macroeconomic and issuer-focused research.

Through offices in New York, London (UK) and Hong Kong, this segment markets Canadian debt and equity securities to institutional investors in the United States, Europe and Asia. Through its Dublin subsidiary, it engages in trading activities with large European-based institutions in local equity and equity-linked securities exchanges.

U.S. Specialty Finance and International

The Bank has a 100% ownership interest in Credigy, a subsidiary specialized in consumer finance investment. Credigy acquires portfolios of consumer receivables from different categories of lenders and seeks to realize the assets through collections to achieve expected returns. The company also provides financing to the consumer receivables market. Purchase and financing decisions are assessed by experienced personnel using proprietary models and analytics expertise. Based in Atlanta, U.S.A., Credigy is primarily active in performing assets covering a broad range of asset classes, mostly in the U.S. market.

The Bank has a 100% ownership interest in ABA Bank, a rapidly growing commercial bank with a diversified client base in Cambodia. ABA Bank was founded in 1996. The Bank also has minority positions in financial groups active in francophone Africa and in Africa-Asia trade.

Capital Stock

The common shares of the Bank as well as the First Preferred Shares are listed on the Toronto Stock Exchange (TSX).

Common Share Dividend Calendar (NA):

 Record
 Payment

 December 28, 2020
 February 1, 2021

 March 29, 2021
 May 1, 2021

 June 28, 2021
 August 1, 2021

 September 27, 2021
 November 1, 2021

First Preferred Shares:

- > Series 30 (NA.PR.S)
- > Series 32 (NA.PR.W)
- > Series 36 (NA.PR.A)
- > Series 38 (NA.PR.C)
- > Series 40 (NA.PR.E)
- > Series 42 (NA.PR.G)

First Preferred Shares Dividend Calendar:

 Record
 Payment

 January 6, 2021
 February 15, 2021

 April 5, 2021
 May 15, 2021

 July 6, 2021
 August 15, 2021

 October 6, 2021
 November 15, 2021

Credit Ratings:

 Moody's:
 Aa3

 S&P:
 A

 DBRS:
 AA (low)

 Fitch:
 AA

Quarterly Earnings Release 2021 Calendar:

Q1 February 24
Q2 May 28
Q3 August 25
Q4 December 1

National Bank in figures

Number of employees	26,211	
Number of branches ⁽¹⁾	483	
Number of banking machines ⁽²⁾	1,618	
Number of clients(3)	2.7 million	
Assets	\$351 billion	
Assets under management/ administration	\$702 billion	
Common share price at closing	\$89.36	
Stock market capitalization	\$30 billion	

Financial Performance⁽¹⁾

	6 months April 30, 2021	12 months October 31, 2020
Total revenues	\$4,563	\$8,216
Net income	\$2,379	\$4,413
Earnings per share (diluted)	\$4.40	\$6.06
Return on common shareholders' equity	21.6%	15.8%
Efficiency ratio	52.1%	53.7%
Common Equity Tier 1 ratio (Basel III)	12.2%	11.8%

Quarter ended April 30, 2021 (millions of dollars)

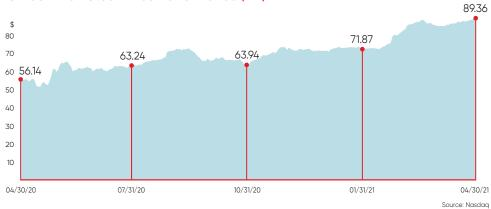
	Total Revenue
Personal and Commercial Banking ⁽¹⁾	
Retail	\$542
Commercial	\$360
Total	\$902
Wealth Management ⁽¹⁾	
Transaction and other	\$112
Fee based	\$318
Net interest income	\$111
Total	\$541
Financial markets ⁽¹⁾	
Total	\$567
U.S. Specialty Finance and International	
Credigy	\$115
ABA Bank	\$121
Others	\$1
Total	\$237

Objectives and Quarterly Results (as at April 30, 2021)

	Medium-term objectives	Results excluding specified items
Growth in diluted earnings per share ⁽²⁾	5% - 10%	123%
Common Equity Tier 1 ratio	> 10.75%	12.2%
Leverage ratio	> 3.75%	4.4%
Dividend payout ratio	40% - 50%	36.4%

⁽¹⁾ Taxable equivalent basis; excluding specified items for F2021 (2) Year-over-Year percentage change

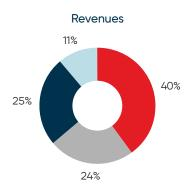
TSX Common Stock Price Performance (NA)



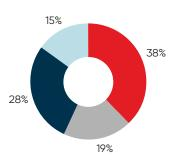
Banking solutions | Financing | Securities | Brokerage | Trust | Insurance



Business Mix(1)







- Personal and Commercial Banking
- Wealth Management
- Financial Markets
- U.S. Specialty Finance and International

Investor Relations

1-866-517-5455 (Toll Free) investorrelations@nbc.ca

Public Affairs

514-394-8644 pa@nbc.ca

National Bank of Canada

Head Office 600 De La Gauchetière Street West Montreal, Quebec H3B 4L2 Canada

