

Investor Fact Sheet

National Bank of Canada is an integrated group that provides comprehensive financial services to consumers, small and medium-sized enterprises and large corporations in its core market, while offering specialized services elsewhere in the world.

Vision

National Bank is one of the six systemically important banks in Canada and the leading bank in Quebec where it is the partner of choice among SMEs. It has branches in almost every province in Canada as well as numerous representative offices, subsidiaries and partnerships, through which it can serve clients in the United States, Europe and other parts of the world. Its head office is located in Montreal and its securities are listed on the Toronto Stock Exchange.

National Bank's Operations (four major business segments)

Personal and Commercial Banking

The Personal and Commercial segment meets the financial needs of more than 2.6 million individuals and close to 138,000 businesses across Canada. These clients entrust the Bank to manage, invest and safeguard their assets and finance their projects. Personal Banking offers everyday transaction solutions, mortgage loans, home equity lines of credit, consumer loans, payment solutions, savings options and tailored investment solutions as well as a diverse range of insurance products through specialized subsidiaries. Commercial Banking offers financial advice and a full line of services, including credit, deposit and investment solutions, international trade, foreign exchange transactions, payroll, cash management, insurance, electronic transactions and complementary services. Clients turn to the Bank's experienced advisors who take the time to understand their specific needs and help them reach their financial goals. And thanks to the Bank's convenient self-banking channels, 422 branches and 939 banking machines across Canada, clients can do their daily banking whenever and wherever they wish.

Wealth Management

As a leader in Quebec and firmly established across Canada, the Wealth Management segment serves all market segments by emphasizing advisory services and close client relationships. It delivers a full range of wealth management products and solutions through a multi-channel distribution network and a differentiated business model. The Wealth Management segment also offers investment solutions to independent advisors as well as solutions to institutional clients. All its investment solutions, products and specialized services are provided through 880 investment advisors working out of 98 service outlets across Canada.

Financial Markets

The Financial Markets segment offers a full suite of financial solutions, from debt and equity underwriting to bank credit and risk management products. This segment also delivers comprehensive advisory services in the areas of mergers and acquisitions and financing. Access to the Canadian capital markets is provided through its fixed-income, equities and derivatives business lines. The segment's clients consist of large and mid-sized corporations, public sector clients and institutions across Canada.

Financial Markets is an investment banking leader across Canada and the overall top-ranked franchise in Quebec. In fixed-income and equities, it is a market leader, providing origination, underwriting, distribution and liquidity through secondary market activities as well as macroeconomic and issuer-focused research.

Through offices in New York, London (UK) and Hong Kong, this segment markets Canadian debt and equity securities to institutional investors in the United States, Europe and Asia. Through its Dublin subsidiary, it engages in trading activities with large European-based institutions in local equity and equity-linked securities exchanges.

U.S. Specialty Finance and International

The Bank has an 80% ownership interest in Credigy, a subsidiary specialized in consumer finance investment. Credigy acquires portfolios of consumer receivables from different categories of lenders and seeks to realize the assets through collections to achieve expected returns. The company also provides financing to the consumer receivables market. Purchase and financing decisions are assessed by experienced personnel using proprietary models and analytics expertise. Based in Atlanta, U.S.A., Credigy is primarily active in performing assets covering a broad range of asset classes, mostly in the U.S. market.

The Bank has a 100% ownership interest in ABA Bank, a rapidly growing commercial bank with a diversified client base in Cambodia. ABA Bank was founded in 1996. The Bank also has minority positions in financial groups active in francophone Africa and in Africa-Asia trade. At the end of fiscal 2019, the Bank's investments in emerging markets totalled \$788 million.

Capital Stock

The common shares of the Bank as well as the First Preferred Shares are listed on the Toronto Stock Exchange (TSX).

Common Share Dividend Calendar (NA):

 Record
 Payment

 December 30, 2019
 February 1, 2020

 March 30, 2020
 May 1, 2020

 June 29, 2020
 August 1, 2020

 September 28, 2020
 November 1, 2020

First Preferred Shares:

- > Series 30 (NA.PR.S)
- > Series 32 (NA.PR.W)
- > Series 34 (NA.PR.X)
- > Series 36 (NA.PR.A)
- > Series 38 (NA.PR.C)
- Series 40 (NA.PR.E)
- > Series 42 (NA.PR.G)

First Preferred Shares Dividend Calendar:

 Record
 Payment

 January 6, 2020
 February 15, 2020

 April 6, 2020
 May 15, 2020

 July 6, 2020
 August 15, 2020

 October 6, 2020
 November 15, 2020

Credit Ratinas:

 Moody's:
 Aa3

 S&P:
 A

 DBRS:
 AA (low)

 Fitch:
 A+

Quarterly Earnings Release 2020 Calendar:

 Q1
 February 27

 Q2
 May 27

 Q3
 August 26

 Q4
 December 2

National Bank in figures

Number of employees	25,487	
Number of branches	422	
Number of banking machines	939	
Number of individual clients	2.6 million	
Assets	\$281 billion	
Assets under management/ administration	\$565 billion	
Common share price at closing	\$68.02	
Stock market capitalization	\$23 billion	

Financial Performance⁽¹⁾

	12 months October 31, 2019	12 months October 31, 2018
Total revenues	\$7,666	\$7,411
Net income	\$2,328	\$2,232
Earnings per share (diluted)	\$6.36	\$5.94
Return on common shareholders' equity	18.0%	18.4%
Efficiency ratio	54.5%	54.8%
Common Equity Tier 1 ratio (Basel III)	11.7%	11.7%

Quarter ended October 31, 2019 (millions of dollars)

	Total Revenue
Personal and Commercial Banking ⁽¹⁾	
Retail	\$545
Commercial	331
Total	\$876
Wealth Management ⁽¹⁾	
Transaction and other	\$69
Fee based	262
Net interest income	115
Total	\$446
Financial markets ⁽¹⁾	
Total	\$495
U.S. Specialty Finance and International	
Total	\$192

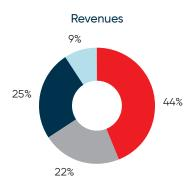
Objectives and Quarterly Results (as at October 31, 2019)

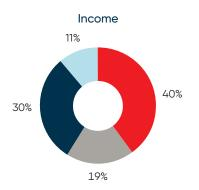
	Medium-term objectives	Results excluding specified items
Growth in diluted earnings per share ⁽²⁾	5% - 10%	7.1%
Common Equity Tier 1 ratio	> 10.75%	11.7%
Leverage ratio	> 3.75%	4%
Dividend payout ratio	40% - 50%	41.6%

⁽¹⁾ Taxable equivalent basis (2) Year-over-Year percentage change

NATIONAL BANK

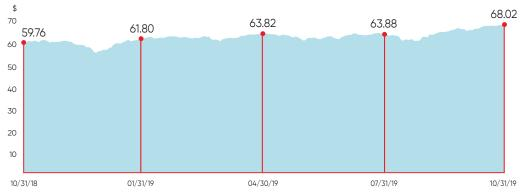
Business Mix⁽¹⁾





- Personal and Commercial Banking
- Wealth Management
- Financial Markets
- U.S. Specialty Finance and International

TSX Common Stock Price Performance (NA)



Source: Nasdaa

Investor Relations

1-866-517-5455 (Toll Free) investorrelations@nbc.ca

Public Affairs

514-394-8644 pa@nbc.ca

National Bank of Canada

Head Office 600 De La Gauchetière Street West Montreal, Quebec H3B 4L2 Canada

