

Investor Fact Sheet

National Bank of Canada is an integrated group that provides comprehensive financial services to consumers, small and medium-sized enterprises and large corporations in its core market, while offering specialized services elsewhere in the world.

Vision

National Bank is one of the six systemically important banks in Canada and the leading bank in Quebec where it is the partner of choice among SMEs. It has branches in almost every province in Canada as well as numerous representative offices, subsidiaries and partnerships, through which it can serve clients in the United States, Europe and other parts of the world. Its head office is located in Montreal and its securities are listed on the Toronto Stock Exchange.

National Bank's Operations (four major business segments)

Personal and Commercial Banking

The Personal and Commercial segment meets the financial needs of some 2.5 million individuals and more than 135,000 businesses across Canada. These clients entrust the Bank to manage, invest and safeguard their assets and finance their projects. Personal Banking offers everyday transaction solutions, mortgage loans, home equity lines of credit, consumer loans, payment solutions, savings options and tailored investment solutions as well as a diverse range of insurance products through specialized subsidiaries. Commercial Banking offers financial advice and a full line of services, including credit, deposit and investment solutions, international trade, foreign exchange transactions, payroll, cash management, insurance, electronic transactions and complementary services. Clients turn to the Bank's experienced advisors who take the time to understand their specific needs and help them reach their financial goals. And thanks to the Bank's convenient self-banking channels, 428 branches and 937 banking machines across Canada, clients can do their daily banking whenever and wherever they wish.

Wealth Management

The Wealth Management segment believes that the strength of client relationships is – and will remain – the key factor in its success. Therefore, this segment focuses on hiring and retaining advisors and support staff with a passion for providing outstanding client experience and on providing category-leading products and services. Wealth Management leverages internal and third-party distribution channels as well as its product manufacturers to maintain leadership in Quebec and to continue growing its market share across Canada. The segment is differentiated by its unique business model and a culture that features a high degree of professionalism. All its investment solutions, products and specialized services are provided through 865 investment advisors working out of 100 service outlets across Canada.

Financial Markets

The Financial Markets segment offers a full suite of financial solutions, from debt and equity underwriting to bank credit and risk management products. This segment also delivers comprehensive advisory services in the areas of mergers and acquisitions and financing. Access to the Canadian capital markets is provided through its fixed-income, equities and derivatives business lines. The segment's clients consist of large and mid-sized corporations, public sector clients and institutions across Canada.

Financial Markets is an investment banking leader across Canada and the overall top-ranked franchise in Quebec. In fixed-income and equities, it is a market leader, providing origination, underwriting, distribution and liquidity through secondary market activities as well as macroeconomic and issuer-focused research.

Through offices in New York, London (UK) and Hong Kong, this segment markets Canadian debt and equity securities to institutional investors in the United States, Europe and Asia. Through its Dublin subsidiary, it engages in trading activities with large European-based institutions in local equity and equity-linked securities exchanges.

U.S. Specialty Finance and International

The Bank has an 80% ownership interest in Credigy, a subsidiary specialized in consumer finance investment. Credigy acquires portfolios of consumer receivables from different categories of lenders and seeks to realize the assets through collections to achieve expected returns. The company also provides financing to the consumer receivables market. Purchase and financing decisions are assessed by experienced personnel using proprietary models and analytics expertise. Based in Atlanta, U.S.A., Credigy is primarily active in performing assets covering a broad range of asset classes, mostly in the U.S. market.

The Bank has a 90% ownership interest in ABA Bank, a rapidly growing commercial bank with a diversified client base in Cambodia. ABA Bank was founded in 1996. The Bank also has minority positions in financial groups active in francophone Africa and in Africa-Asia trade. At the end of fiscal 2017, the Bank's investments in emerging markets totalled \$544 million.

Capital Stock

The common shares of the Bank as well as the First Preferred Shares are listed on the Toronto Stock Exchange (TSX).

Common Share Dividend Calendar (NA):

 Record
 Payment

 December 31, 2018
 February 1, 2019

 March 25, 2019
 May 1, 2019

 June 25, 2019
 August 1, 2019

 September 30, 2019
 November 1, 2019

First Preferred Shares:

- > Series 30 (NA.PR.S)
- > Series 32 (NA.PR.W)
- > Series 34 (NA.PR.X)
- Series 36 (NA.PR.A)
- Series 38 (NA.PR.C)
- > Series 40 (NA.PR.E)
- > Series 42 (NA.PR.G)

First Preferred Shares Dividend Calendar:

 Record
 Payment

 January 7, 2019
 February 15, 2019

 April 5, 2019
 May 15, 2019

 July 8, 2019
 August 15, 2019

 October 7, 2019
 November 15, 2019

Credit Ratings:

 Moody's:
 Aa3

 S&P:
 A

 DBRS:
 AA (low)

 Fitch:
 A+

Quarterly Earnings Release 2018 Calendar:

 Q1
 February 28

 Q2
 May 30

 Q3
 August 29

 Q4
 December 5

National Bank in figures

| Number of employees | 23,450 |
|--|---------------|
| Number of branches | 428 |
| Number of banking machines | 937 |
| Number of individual clients | 2.5 million |
| Assets | \$262 billion |
| Assets under management/administration | \$485 billion |
| Common share price at closing | \$59.76 |
| Stock market capitalization | \$20 billion |

Financial Performance (1)(2)

| | 12 months October 31, 2018 | 12 months October 31, 2017 |
|--|-------------------------------|-------------------------------|
| Total revenues | \$7,420 | \$6,864 |
| Net income | \$2,249 | \$2,049 |
| Earnings per share (diluted) | \$5.99 | \$5.45 |
| Return on common shareholders' equity | 18.5% | 18.3% |
| Efficiency ratio | 54.6% | 55.9% |
| Common Equity Tier 1 ratio (Basel III) | 11.7% | 11.2% |

Quarter ended October 31, 2018 (millions of dollars)

| | Total Revenue |
|--|---------------|
| Personal and Commercial Banking (1)(2) | |
| Retail | \$512 |
| Commercial | 319 |
| Total | \$831 |
| Wealth Management (1)(2) | |
| Transaction and other | \$68 |
| Fee based | 248 |
| Net interest income | 131 |
| Total | \$447 |
| Financial markets (1)(2) | |
| Total | \$436 |
| U.S. Specialty Finance and International | |
| Total | \$158 |

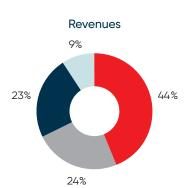
Objectives and Quarterly Results (as at October 31, 2018)

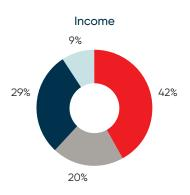
| | Medium-term objectives | Results excluding specified items |
|---|---------------------------|-----------------------------------|
| Growth in diluted earnings per share ⁽³⁾ | 5% - 10% | 10% |
| Common Equity Tier 1 ratio | > 10.75% | 11.7% |
| Leverage ratio | > 3.75% | 4.0% |
| Dividend payout ratio | 40% - 50% | 40.3% |

⁽¹⁾ Excluding specified items (2) Taxable equivalent basis (3) Year-over-Year percentage change

NATIONAL BANK

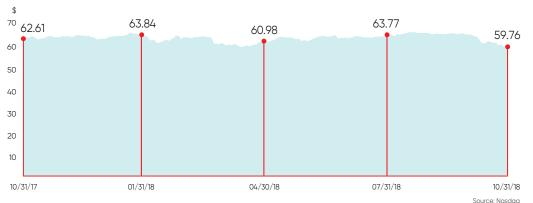
Business Mix (1)(2)





- Personal and Commercial Banking
- Wealth Management
- Financial Markets
- U.S. Specialty Finance and International

TSX Common Stock Price Performance (NA)



Banking solutions | Financing | Securities | Brokerage | Trust | Insurance

Investor Relations

1-866-517-5455 (Toll Free) investorrelations@nbc.ca

Public Affairs

514-394-8644 pa@nbc.ca

National Bank of Canada

Head Office 600 De La Gauchetière Street West Montreal, Quebec H3B 4L2 Canada

